

SELCOM® LANDING DOOR

NETTUNO

FULL GLASS PANELS



GLASS-FRAMED PANELS






EXCELLENCE IN COMPONENTS

SELCOM® LANDING DOOR

NETTUNO

PRODUCTION RANGE

landing doors straight underdriven mechanism					
SERIE 3 2 0 3					
SILL WIDTH (mm)	TYPE	ILLUSTRATION	C.O. mm		C.H. mm
			min.	max.	
75	01		600	1800	2500
120	11		600	1800	2500
120	41		1200	2600	2500

- Tempered full glass panels